



## CHARACTERISTICS

- <u>Aerosol generators</u> with innovative micro-particle medium diameter below 0.5uM

- <u>Air Boost</u> Adds air-flow for large dimension tools, reducing oil consumption and increases chip removal

- Double generator and hybrid pressure system for performance machining with small tool sizes.

# ADVANTAGES

- Reduce your cycle times
- Increase tool life
- Better surface finish
- Reduced Oil and Water
- consumption
- Lower waste product costs
- Prevent part rusting during staging



Near Dry High Performance Machining applications

# THE START OF A NEW ERA: EXTREME PERFORMANCE MACHINING

#### A REVOLUTIONARY TECHNOLOGY

Thanks to a completely new approach to the aerosol generation technology, **MaXtreme** is revolutionising MQL near-dry machining systems on new and existing machines.

**MaXtreme** is the ready-for-use solution for the most demanding and high performance near-dry processing that requires minimum external or internal lubrication or lubrication via utensil.

#### **OPTION WITH DOUBLE VORTEX**

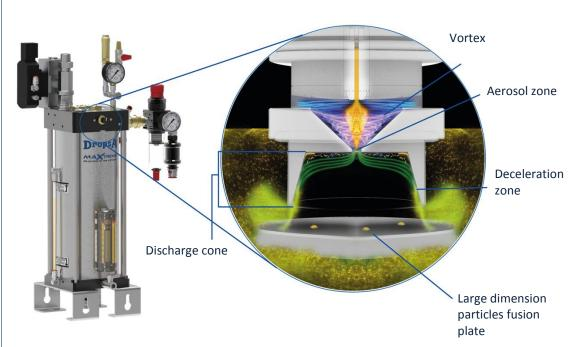
The revolutionary system for internal and external applications of high-level near-dry processing.

In some applications, a second optimised vortex nozzle can be added for higher pressures to allow higher aerosol and flow rates on small utensil applications.

This option works in a hybrid configuration with the primary nozzle that dispenses constant and rich aerosol even at low flow rates, reducing the 'dead zone' found at low flow rates.



# **SELF-ADAPTING AND HYBRID FEATURE**



**How it works:** the aerosol is produced using a novel vortex generator that has an increased operational envelope. A particular design of the conical discharge nozzle, combined with specific surface finish fragments the oil particles, decelerating them at a controlled speed into an aerosol with submicron particle diameters. When the flow rates become high (typically for large tools), an air-boost valve opens to integrate additional air flow for the removal of chips and heat reducing the density of the aerosol that is not required for this type of processing operation.

#### www.dropsa.com





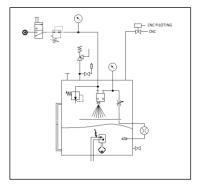
## **TECHNICAL INFORMATION**

Technical characteristics		
*LP nozzle Air Supply:	6 Bar (87 psi)	
*LP nozzle air/outlet flow rate:	35000 NI/h (W/additional air) (1236 cfh) 6 Bar	
*Oil Flow rate:	220 ml/h (13.2 cu/h) 20°C	
*HP nozzle Air Supply:	20 Bar (290 psi)	
*HP nozzle air/outlet flow rate:	6500 NI/h (229.5 cfh)	
*Nozzle oil flow HP:	9.5 ml/h <i>(0.6 cu/h) 20°C</i>	
Min. working diameter LP nozzle (6 bar)	2 mm (7000 NI/h) (247 cfh)	
Minimum working diameter HP nozzle (20 bar)	0.8 mm(3500 NI/h) (123 cfh)	
Reservoir capacity:	2 litres (0.50 gallons)	
Air supply hose:	Ø12mm. (0.47 in)	
Usage tube:	Ø12 ÷ 16 mm (0.47 ÷ 0.6 in.)	
Number of aerosol outlets:	1~3	
Lubricant	DropsA recommends MaXtreme OIL for the best results	
Degree of protection:	IP 65	
Electro-pneumatic valve power supply:	24VDC 200mA	
(Optional)		
Operating temperature	0°C ÷ +60°C	
Storage temperature	-10°C ÷ +80°C	
Noise (distance 1mt)	70 dB "A"	
Escape valve:	22 bar	
	0~25 Bar	

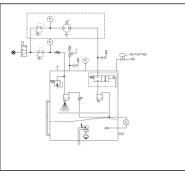
The value is variable depending on the outlet  $\emptyset$  or the tool chosen for HP nozzle version

### **Hydraulics diagram**

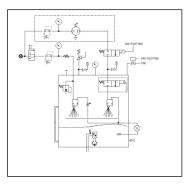
#### Single vortex version (LP)



# **Option with double vortex (LP/HP)** pneumatic actuation



#### **Option with double vortex (LP/HP)** electrical actuation



#### Advantages:

- Reduction of the cycle time: from 25% to 80%. Reduc-\_ tion of the quantity of lubricant required
- Longer utensil life
- Improved finishing of the pieces

### **Application:**

- **Tool machines**
- Machines for cutting and bending sheet \_ metal
- **Steel plants**

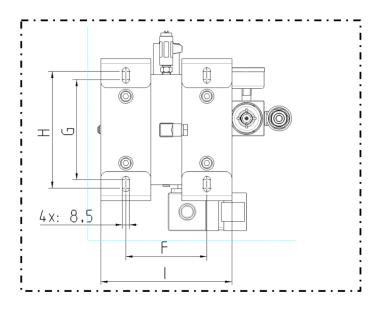


# Dimensions

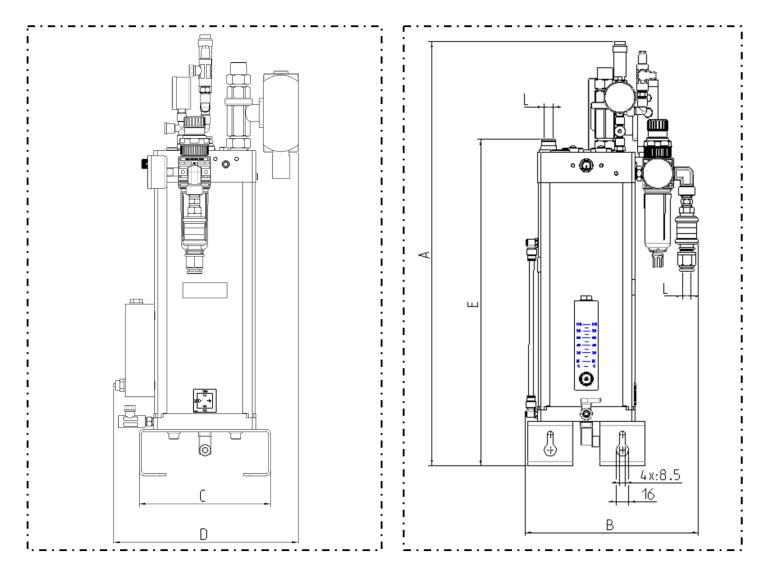
### **BOTTOM VIEW**

Dimensions in mm (inches)		
Α	570 (22.5)	
В	232 (9.1)	
С	170 (6.69)	
D	239 (9.4)	
E	439 (17.28)	
F	97 (3.81)	
G	120 (4.72)	
Н	140 (5.51)	
I.	157 (6.18)	
L	ø12 HOSE / G1/2" NIPPLE	





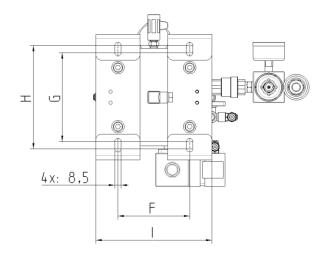
### **SIDE VIEW**



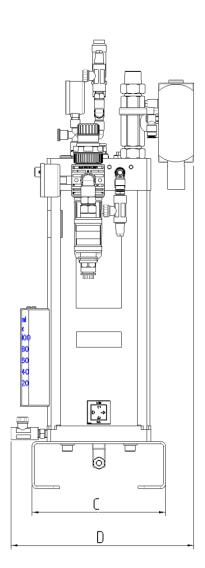


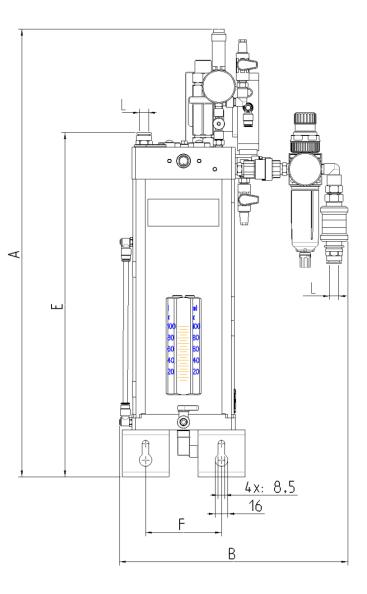


# PNEUMATIC/ELECTRIC CONTROL DOUBLE NOZZLE



Dir	Dimensions in mm (inches)	
Α	570 (22.5)	
В	292 (11.5)	
С	170 (6.69)	
D	232 (9.1)	
Е	439 (17.28)	
F	97 (3.81)	
G	120 (4.72)	
н	140 (5.51)	
1	157 (6.18)	
L	TUBO Ø12 / NIPPLO G1/2"	



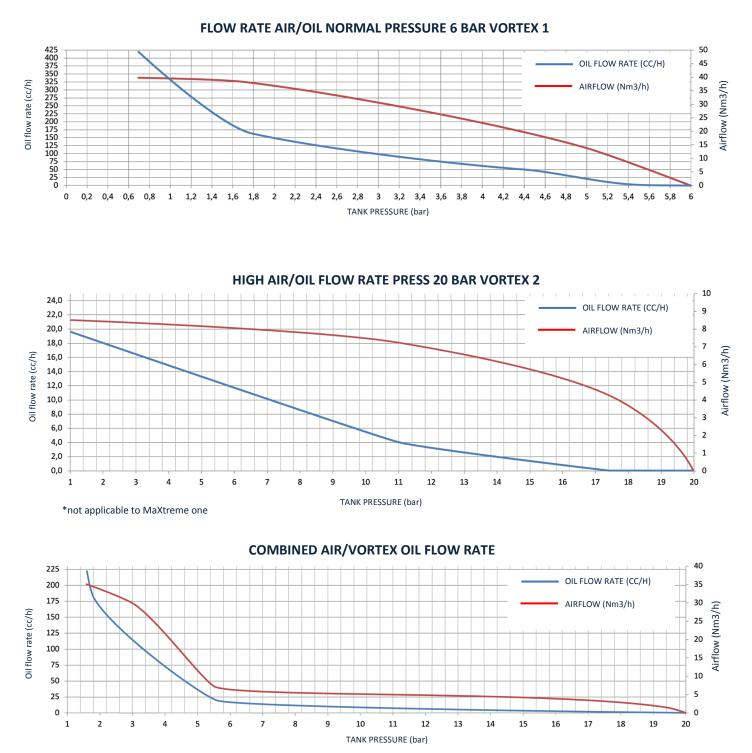






#### APPROXIMATE CONSUMPTION

The data indicated on the graphics refer to work test conditions with inlet pressure of 1~6 bar



\*not applicable to MaXtreme one

Maxtreme oil viscosity <50cSt 40° Test temperature 20°C





# **ORDERING INFORMATION**

Part number	Description
3135263	MaXtreme one with minimum level, single nozzle (HP circuit deactivate)
3135264	MaXtreme - with minimum level, double nozzle

Accessories			
Part number	Description		
3155187	Solenoid valve for aerosol control		
0295188	Air multiplier kit		
0295189	On/Off solenoid valve kit for high-pressure circuit		
0295272	On/Off solenoid valve kit for low-pressure circuit		
	REPLACEMENT PARTS		
Part number	Description		
0020685	Pressure adjustment valve 0~10 Bar		
3292142	0-25 Bar pressure gauge		
3155312	Safety valve		
3089043	Air check valve		

CONSUMABLE PRODUCTS		
Part number	Description	
3226692	MaXtreme - Oil 22 Litres	
3226693	MaXtreme - Oil 206 Litres	
3226694	MaXtreme - Oil 980 Litres	

C2314PE WK 19/20

DropsA products can be purchased at DropsA branches and authorised distributors. Go to **www.dropsa.com/contact** or write to <u>sales@dropsa.com</u>

Distributor Info: