

PRM

CHARACTERISTICS

- FROM 6 to 12 OULETS
- MATERIAL: CAST IRON
- PISTONS MADE OF AVP
- ALUMINIUM BASE
- EASY FLOW-RATE CONTROL
- PUMP TESTED FOR USE
 WITHOUT LUBRICANT
 FOR "1000" HOURS
- SUCTION HEAD 0.5 M
 WITH OIL 15 CST
- INTERCHANGEABLE
 WITH THOSE WHICH
 ARE COMMERCIALLY
 AVAILABLE

THE ROBUST PUMP FOR THE LUBRICATION OF AGRICULTURAL MACHINERY CHAINS

Cost reduction with automatic lubrication

The **PRM** is a multi-point piston pump operated by a cam system and designed to feed several independent lines up to a maximum of **12 outlets**.

Characterised for its robustness and reliability, it is particularly suitable for lubricating systems installed in difficult environments.

The pump is designed to supply **single-point lubrication systems** in **agricultural machinery** and various kinds of machinery for use with oil.

The "PRM" pump is designed to operate with a maximum of **six pistons**, which are easily adjustable on 12 outlets.

The pump is designed for **merging outlets** (to be defined during the order phase); the same will be provided directly to the merged outlets according to your specifications. Merging the two outlets will allow for the nominal **flow rate of a single outlet to be doubled.**

Being available in **different versions** to choose from depending on the reduction ratio necessary, there are also variants with a **flange**.



ADVANTAGES

- Improves machinery reliability
- This reduces maintenance costs.
- Avoid downtime
- Save on lubricant
- The reservoir can be connected above or below the pump, up to 0.5 metres.
- The PRM can run without lubrication up to 1000 hours <u>without seizure</u> in the event of failure to refill the reservoir.

APPLICATIONS

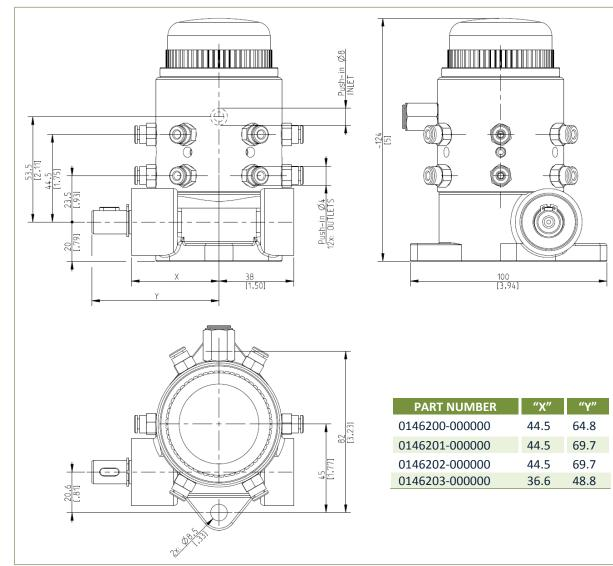
- COMBINE HARVESTERS
- ROUND BALERS
- PICKER
- MOWER
- SPREADER
- DISC MOWERS

- The pump is available in <u>various reduction ratios</u> allowing greater flexibility of use depending on the type of application.
- The **regulation** of the flow rate of the single piston can be performed **simply and rapidly**.
- The regulation of the piston and the flow rate is aligned with the outlets.
- The outputs can be excluded following a procedure
- The PRM is reversible, meaning that it can operate independently of the direction of rotation of the mechanical drive.
- The high level of the pump's **robustness** allows it to be used in **difficult environments**.



GENERAL TECHNICAL SPECIFICATIONS				
Pumping system	Туре	6 cam-operated pistons		
Delivery	cm ³ /cycle [in ³ /rev]	0.015 ÷ 0.06 0.0009 ÷ 0.0037		
Pump speed (downstream from the reduction base)	RPM	Max. 45		
Operating pressure	Bar [psi]	10 [145]		
Number of outlets	No.	Max. 12		
Delivery connection (outlet):	Туре	Push-in Ø4mm [Ø0.157in]		
Suction connection (input)	Туре	Push-in Ø8mm [Ø0.315in]		
Operating Temperature	°C [°F]	0 ÷ +70 [+41 ÷ +104]		
Storage temperature	°C [°F]	-15 ÷ +90 [+5 ÷ +194]		
Net weight	Kg [lb]	2.5 [5.5]		
Relative humidity	%	90		
Permitted lubricants	cSt	15 ÷ 1000		
Reduction ratio	Туре	2.2:1 8:1 8.75:1 25:1 50:1		

DIMENSIONS (DRAWING NOT TO SCALE)





ORDER INFORMATION

1. CHOOSE A MODEL

DESCRIPTION	SHAFT TYPE	PART NUMBER
Reduction ratio 2.2:1		0146200-000000
Reduction ratio 25:1		0146201-000000
Reduction ratio 50:1		0146202-000000
Reduction ratio 8:1 - reduced	Evering UNDER-1	0146203-000000
Reduction ratio 8.75:1 with flange		0146204-000000
Reduction ratio 16,66:1 - reduced		0146205-000000

0146204-000000

HOW TO ORDER?

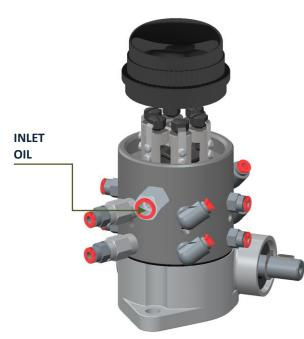
1. Select the part number of the model, in this case, **0145201**

The generated code for the order will be <u>0146201-000001</u>

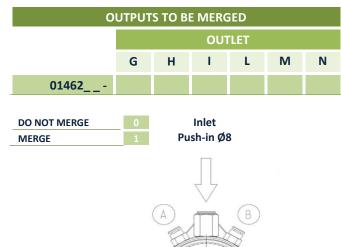
 If you need to merge the outputs "N", continue by completing the table below indicating one (merged outputs) in columns G, H, I, L,

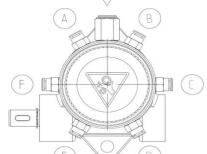
and M, write 0

Example: If you need the version with the 25:1 compression ratio and two merged outlets, to generate your code, please proceed as follows:



2. DEFINE THE OUTPUTS TO BE MERGED





ACCESSORIES	PART NUMBER
Check valve to be utilised in BACK-PRESSURE	0092335
Grub screw to close the outlets	3232098
Push-in 90° adjustable G1/8" Ø4	0911096
Push-in 90° adjustable G1/8" Ø8	3084672
Elastic coupling for shaft type C	0146180
Flexible coupling for shaft type D	3200182

Distributor info:

C2295PE WK 14/19

Dropsa products can be purchased at Dropsa branches and authorised distributors. Go to www.dropsa.com/contact or write to sales@dropsa.com